
How to Register for Member Portal

This article describes how a member registers for Member Portal.

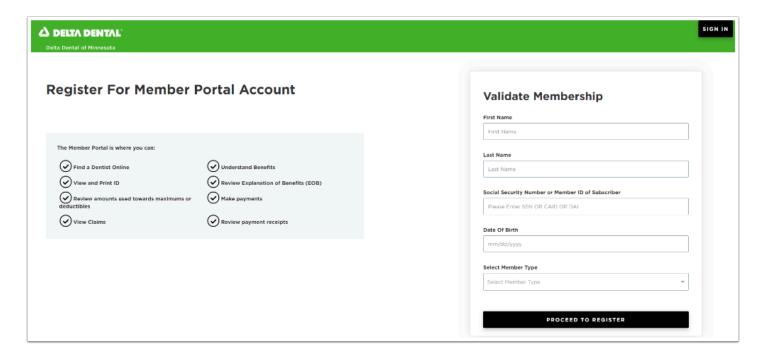
If you are a	Use this link to access Member Portal
TriState or Affiliate Member	www.memberportal.com/mp/delta.
Renaissance Member	www.renmemberportal.com/mp/ren.
DDMN Member	www.memberportal.com/mp/mn.
DDAZ Member	www.memberportal.com/mp/az

1. Register by Selecting 'Sign up!'

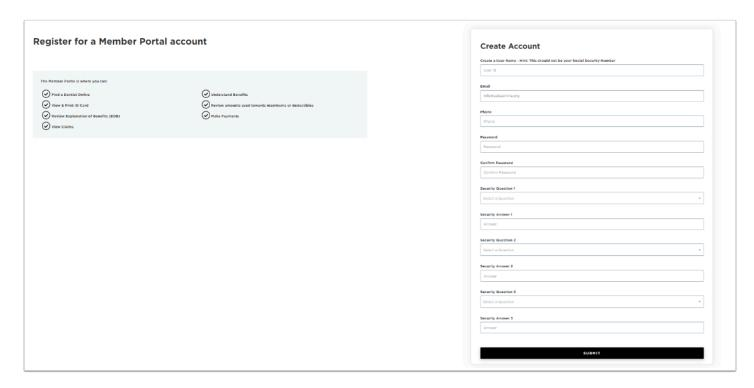


2. Enter First Name, Last Name, Member ID or SSN, DOB and select Member Type

3. Click Proceed To Register.



4. Input desired User ID, Email, Phone, Password and Security Questions.



5. Select Submit.